# Organization

#### **Course Goals**

Learn to write good C++

- Basic syntax
- Common idioms and best practices

Learn to implement large systems with C++

- C++ standard library and Linux ecosystem
- Tools and techniques (building, debugging, etc.)

Learn to write high-performance code with C++

- Multithreading and synchronization
- Performance pitfalls

#### Formal Prerequisites

Knowledge equivalent to the lectures

- Introduction to Informatics 1 (IN0001)
- Fundamentals of Programming (IN0002)
- Fundamentals of Algorithms and Data Structures (IN0007)

Additional formal prerequisites (B.Sc. Informatics)

- Introduction to Computer Architecture (IN0004)
- Basic Principles: Operating Systems and System Software (IN0009)

Additional formal prerequisites (B.Sc. Games Engineering)

• Operating Systems and Hardware oriented Programming for Games (IN0034)

## Practical Prerequisites

Practical prerequisites

- No previous experience with C or C++ required
- Familiarity with another general-purpose programming language

Operating System

- Working Linux operating system (e.g. recent Ubuntu)
  - Ideally with root access
- Basic experience with Linux (in particular with shell)
- You are free to use your favorite OS, we only support Linux
  - Our CI server runs Linux
  - It will run automated tests on your submissions

### Lecture & Tutorial

- Sessions
  - Tuesday, 12:00 14:00, MI 02.11.018
  - Friday, 10:00 12:00, MI 02.11.018
- Roughly 50% lectures and 50% tutorials
  - Lectures cover new content
  - Tutorials discuss assignments and any questions
  - Slides on https://db.in.tum.de/teaching/ss23/c++praktikum
- Attendance is mandatory
- Announcements on the website and through Mattermost

# Preliminary Schedule

Day	Date	Session
Tue	18.04.23	Lecture
Fri	21.04.23	Lecture
Tue	25.04.23	Lecture
Fri	28.04.23	Lecture
Tue	02.05.23	Tutorial
Fri	05.05.23	Lecture
Tue	09.05.23	Tutorial
Fri	12.05.23	Lecture
Tue	16.05.23	Lecture
Fri	19.05.23	Tutorial
Tue	23.05.23	Lecture
Fri	26.05.23	Tutorial
Tue	30.05.23	Holiday
Fri	02.06.23	Lecture

D	Data	Carata
Day	Date	Session
Tue	06.06.23	Tutorial
Fri	09.06.23	Lecture
Tue	13.06.23	Lecture
Fri	16.06.23	Tutorial
Tue	20.06.23	Lecture
Fri	23.06.23	Tutorial
Tue	27.06.23	TBD (Lecture)
Fri	30.06.23	TBD (Lecture)
Tue	04.07.23	TBD (Tutorial)
Fri	07.07.23	TBD (Lecture)
Tue	11.07.23	TBD (Tutorial)
Fri	14.07.23	TBD (Lecture)
Tue	18.07.23	TBD (Tutorial)
Fri	21.07.23	TBD (Lecture)

#### Assignments

- Brief non-coding quiz at the beginning of random lectures or tutorials
- Weekly programming assignments published after each lecture
  - No teams
  - Due approximately 9 days later (details published on each assignment)
  - Managed through our GitLab (more details in first tutorial)
  - Deadline is enforced automatically (no exceptions)
- Final (larger) project at end of the semester
  - No teams
  - Published mid-June
  - Due 13.08.2023 at 23:59 (end of examination period)
  - Managed through our GitLab (more details in first tutorial)
  - Deadline is enforced automatically (no exceptions)

# Grading

Grading system

- Quizzes: Varying number of points
- Weekly assignments: Varying number of points depending on workload
- Final project

Final grade consists of

- $pprox 60\,\%$  programming assignments
- $\approx 30 \%$  final project
- $\approx 10 \%$  quizzes

#### Literature

Primary

- C++ Reference Documentation. (https://en.cppreference.com/)
- Lippman, 2013. C++ Primer (5th edition). Only covers C++11.
- Stroustrup, 2013. The C++ Programming Language (4th edition). Only covers C++11.
- Meyers, 2015. Effective Modern C++. 42 specific ways to improve your use of C++11 and C++14..

Supplementary

- Aho, Lam, Sethi & Ullman, 2007. *Compilers. Principles, Techniques & Tools (2nd edition).*
- Tanenbaum, 2006. Structured Computer Organization (5th edition).

#### Contact

Important links

- Website: https://db.in.tum.de/teaching/ss23/c++praktikum
- E-Mail: riegerm@in.tum.de engelke@in.tum.de lehners@in.tum.de
- GitLab: https://gitlab.db.in.tum.de/cpplab23
- Mattermost: https://mattermost.db.in.tum.de/cpplab23

# Introduction

#### What is C++?

Multi-paradigm general-purpose programming language

- Imperative programming
- Object-oriented programming
- Generic programming
- Functional programming

Key characteristics

- Compiled language
- Statically typed language
- Facilities for low-level programming

## A Brief History of C++

Initial development

- Bjarne Stroustrup at Bell Labs (since 1979)
- In large parts based on C
- Inspirations from Simula67 (classes) and Algol68 (operator overloading)

First ISO standardization in 1998 (C++98)

- Further amendments in following years (C++03, C++11, C++14, C++17)
- Current standard: C++20
- Next standard: C++23

#### Why Use C++?

Performance

- Flexible level of abstraction (very low-level to very high-level)
- High-performance even for user-defined types
- Direct mapping of hardware capabilities
- Zero-overhead rule: "What you don't use, you don't pay for." (Bjarne Stroustrup)

Flexibility

- Choose suitable programming paradigm
- Comprehensive ecosystem (tool chains & libraries)
- Scales easily to very large systems (with some discipline)
- Interoperability with other programming languages (especially C)

# Background

# The Central Processing Unit (1)

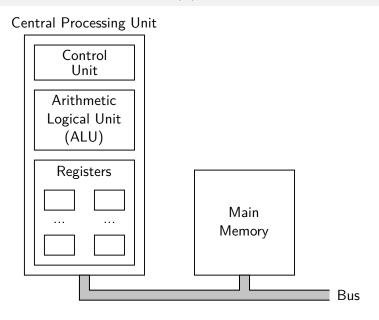
"Brains" of the computer

- Execute programs stored in main memory
- Fetch, examine and execute instructions

Connected to other components by a **bus** 

- Collection of parallel wires for transmitting signals
- External (inter-device) and internal (intra-device) buses

## The Central Processing Unit (2)



## Components of a CPU

Control Unit

- Fetch instructions from memory and determine their type
- Orchestrate other components

Arithmetic Logical Unit (ALU)

- Perform operations (e.g. addition, logical AND, ...)
- "Workhorse" of the CPU

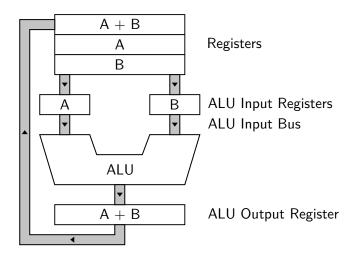
Registers

- Small, high-speed memory with fixed size and function
- Temporary results and control information (one number / register)
- Program Counter (PC): Next instruction to be fetched
- Instruction Register (IR): Instruction currently being executed

Background

Central Processing Unit

# Data Path (1)



# Data Path (2)

Internal organization of a typical von Neumann CPU

- Registers feed two ALU input registers
- ALU input registers hold data while ALU performs operations
- ALU stores result in output register
- ALU output register can be stored back in register

⇒ Data Path Cycle

- Central to most CPUs (in particular x86)
- Fundamentally determines capabilities and speed of a CPU

#### Instruction Categories

Register-register instructions

- · Fetch two operands from registers into ALU input registers
- Perform some computation on values
- Store result back into one of the registers
- Low latency, high throughput

Register-memory instructions

- Fetch memory words into registers
- Store registers into memory words
- Potentially incur high latency and stall the CPU

#### Fetch-Decode-Execute Cycle

Rough steps to execute an instruction

- 1. Load the next instruction from memory into the instruction register
- 2. Update the program counter to point the the next instruction
- 3. Determine the type of the current instruction
- 4. Determine the location of memory words accessed by the instruction
- 5. If required, load the memory words into CPU registers
- 6. Execute the instruction
- 7. Continue at step 1

Central to the operation of all computers

#### Execution vs. Interpretation

We do not have to implement the fetch-decode-execute cycle in hardware

- Easy to write an interpreter in software (or some hybrid)
- Break each instruction into small steps (microoperations, or µops)
- Microoperations can be executed in hardware

Major implications for computer organization and design

- Interpreter requires much simpler hardware
- Easy to maintain backward compatibility
- Historically led to interpreter-based microprocessors with very large instruction sets

#### RISC vs. CISC

"Complex" Instruction Set Computer (CISC)

Large instruction set

"Reduced" Instruction Set Computer (RISC)

- Simple instruction set executed in hardware
- Easier to implement efficiently than CISC architectures

CISC architectures still dominate the market

- Backward compatibility is paramount for commercial customers
- Modern CPUs (RISC and CISC): RISC core for most common instructions

## Instruction-Level Parallelism

Just increasing CPU clock speed is not enough

- Fetching instructions from memory becomes a major bottleneck
- Increase instruction throughput by parallel execution

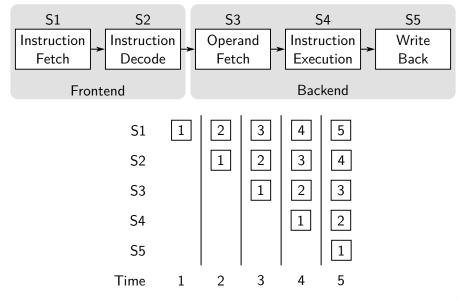
Instruction Prefetching

- Fetch instructions from memory in advance
- Hold prefetched instructions in buffer for fast access
- Breaks instruction execution into fetching and actual execution

#### Pipelining

- Divide instruction execution into many steps
- Each step handled in parallel by dedicated piece of hardware
- Central to modern CPUs

# Pipelining (1)



# Pipelining (2)

CPU front-end

- Fetch instructions from memory
- Decode assembly instructions to microoperations
- Provide stream of work to pipeline back-end (Skylake: 6 μops / cycle)
- Requires branch prediction (implemented in special hardware)

CPU back-end

- Execute microoperations out-of-order as soon as possible
- Complex bookkeeping required
- Microoperations are run on execution units (e.g. ALU, FPU)

#### Superscalar Architectures

Idea: Execute more than one instruction per cycle

- · Parallel instructions must not conflict over resources
- Parallel instructions must be independent
- Incurs hardware replication

Superscalar architectures

- Fetch stage is typically much faster than execution
- Issue multiple instructions per clock cycle in a single pipeline
- Replicate (some) execution units in execution stage to keep up with fetch stage

## Branch Prediction and Out-Of-Order Execution

The CPU front-end requires branch prediction

- "Guess" which branches will be taken e.g. in if-statements
- Speculatively issue corresponding microoperations to CPU back-end
- Discard results if prediction did not come true
- Can heavily affect program performance

Microoperations may be executed out-of-order by the CPU back-end

- Order does not necessarily match instruction order in assembly
- Memory accesses may be performed in different order
- Instructions commit/retire in order
- Superscalar architectures require independent instructions for maximum performance

#### **Multiprocessors**

Include multiple CPUs in a system

- Shared access to main memory over common bus
- Requires coordination in software to avoid conflicts
- CPU-local caches to reduce bus contention
- CPU-local caches require highly sophisticated cache-coherency protocols

### Main Memory

Main memory provides storage for data and programs

- Information is stored in binary units (bits)
- Bits are represented by values of a measurable quantity (e.g. voltage)
- More complex data types are translated into suitable binary representation (e.g. two's complement for integers, IEEE 754 for floating point numbers, ...)
- Main memory is (much) slower but (much) larger than registers

#### Primary Memory

# Memory Addresses (1)

Memory consists of a number of cells

- All cells contain the same number of bits
- Each cell is assigned a unique number (its **address**)
- Logically adjacent cells have consecutive addresses
- De-facto standard: 1 byte per cell  $\Rightarrow$  **byte-addressable** memory (with some caveats, more details later)
- Usually 1 byte is defined to consist of 8 bits

Instructions typically operate on entire groups of bytes (memory words)

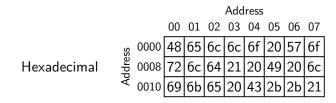
- 32-bit architecture: 4 bytes / word
- 64-bit architecture: 8 bytes / word
- Memory accesses commonly need to be aligned to word boundaries

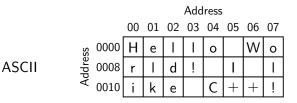
Addresses are memory words themselves

- Addresses can be stored in memory or registers just like data
- Word size determines the maximum amount of addressable memory

# Memory Addresses (2)

Example: two-byte addresses, one-byte cells





# Byte Ordering (1)

ASCII requires just one byte per character

- Fits into a single memory cell
- What about data spanning multiple cells (e.g. 32-bit integers)?

Bytes of wider data types can be ordered differently (endianness)

- Most significant byte first  $\Rightarrow$  **big-endian**
- Least significant byte first  $\Rightarrow$  **little-endian**

Most current architectures are little-endian

- But big-endian architectures such as PowerPC still exist (although many support little-endian mode)
- Has to be taken into account for low-level memory manipulation

# Byte Ordering (2)

Big-endian byte ordering can lead to unexpected results

• Conversions between word-sizes need care and address calculations

00 01 02 03 00 00 00 2a

32-bit integer at address 00: **42**<sub>10</sub>

16-bit integer at address 00:  $0_{10}$ 

00 01 02 03 00 2a 00 00

16-bit integer at address 00: **42**<sub>10</sub>


32-bit integer at address 00: **2,752,512**<sub>10</sub>

#### Primary Memory

# Byte Ordering (3)

Little-endian byte ordering can lead to unexpected results

Mainly because we are used to reading from left to right



# Cache Memory (1)

Main memory has substantial latency

- Usually 10s of nanoseconds
- Memory accesses may cause CPU to stall for multiple cycles

Memory accesses very commonly exhibit spatial and temporal locality

- When a memory load is issued adjacent words are likely accessed too
- The same memory word is likely to be accessed multiple times within a small number of instructions
- Locality can be exploited to hide main memory latency

# Cache Memory (2)

Introduce small but fast cache between CPU and main memory

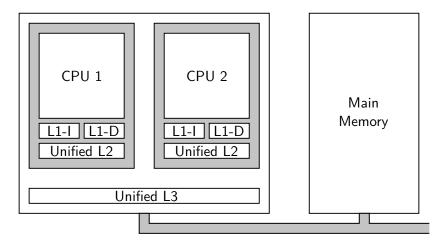
- CPU transparently keeps recently accessed data in cache (temporal locality)
- Memory is divided into blocks (cache lines)
- Whenever a memory cell is referenced, load the entire corresponding cache line into the cache (spatial locality)
- Requires specialized eviction strategy

Intel CPUs

- 3 caches (L1, L2, L3) with increasing size and latency
- Caches are inclusive (i.e. L1 is replicated within L2, and L2 within L3)
- 64 byte cache lines

# Cache Memory (3)

#### Typical cache hierarchy on Intel CPUs



# Cache Memory (4)

Cache memory interacts with byte-addressability

- On Intel, we can access each byte individually
- However, on each access, the entire corresponding cache line is loaded
- Can lead to read amplification (e.g. if we read every 64th byte)

Designing cache-efficient data structures is a major challenge

- A programmer has to take care that data is kept in caches as long as possible
- However, there is no direct control over caches
- Must be ensured through suitable programming techniques

# Cache Memory on Multiprocessor Systems

Modern processors usually use a write-back strategy

- Writes to memory initially only change CPU-local caches (x86)
- Changes are propagated to main memory at some later time

Unpleasant side-effects on multiprocessor systems

- Memory reads and writes are ordered only within a single CPU
- Changes may become visible in arbitrary order on other CPUs
- Requires special programming models to maintain consistency

#### Background As

#### Assembly

# Assembly Language (1)

A basic understanding of assembly is immensely helpful when learning C++

- Understand how C++ features map to assembly
- Understand the close connection between C++ and low-level code
- (Sometimes) C++ design decisions become easier to understand
- (Sometimes) helps visualize what a piece of C++ code is doing

A basic understanding of assembly is immensely helpful when writing C++

- Ensure that you get the performance you expect from your code
- Ensure that you get the behavior you expect from your code
- Ensure that the compiler is doing what you expect it to do

# Assembly Language (2)

Basic program structure

- Series of mnemonic processor instructions (e.g. movl, addl)
- Instructions usually operate on one or more operands
- Operands are usually registers, constants, or memory addresses

#### Example

movl	%edi, -4(%rbp)	# move data from register to memory
movl	-4(%rbp), %eax	<pre># move data from memory to register</pre>
shll	\$1, %eax	<pre># shift register content 1 bit to left</pre>
addl	\$42, %eax	# add 42 to register content

# Registers (1)

Data is manipulated in the registers of a CPU

- CPUs contain a limited number of registers
- Registers are extremely fast in comparison to caches or main memory
- The compiler has to determine which variables to put into registers
- If not enough registers are available, variables are spilled into main memory

Assembly instructions usually manipulate data in registers

- Registers are referenced in assembly through their names (e.g. eax)
- Data transfer between memory and registers is explicit in assembly
- Some registers are used for specific purposes (e.g. rip for storing the instruction pointer)

# Registers (2)

Important registers on x86-64

64	bit	32	bit	16	bit	8 bit		
	RAX		EAX		AH	AX AL		
	RBX		EBX		BH	BX BL		
	RCX		ECX		CH	CX CL		- general-purpose
	RDX		EDX		DH	DX DL	ſ	general-purpose
	RSI		ESI			SI SIL		
	RDI		EDI			DI DIL	J	
	RBP		EBP			BP BPL		base pointer
	RSP		ESP			SP SPL	_	stack pointer
	R8		R8D			R8W R8B		
						ł	- general-purpose	
	R15		R15D			R15W R15B	J	

## Godbolt Compiler Explorer

The Compiler Explorer created by Matt Godbolt is an invaluable tool

- Allows interactive viewing of the assembly generated by various C++ compilers
- We host an instance at <a href="https://compiler.db.in.tum.de/">https://compiler.db.in.tum.de/</a>
- We encourage you to play with the tool throughout this course