# Code Generation for Data Processing Lecture 13: Query Compilation

#### Alexis Engelke

Chair of Data Science and Engineering (125) School of Computation, Information, and Technology Technical University of Munich

Winter 2023/24

## Motivation: Fast Query Execution

- Databases are often used in latency-critical situations
  - Mostly transactional workload
- Databases are often used for analyzing large data sets
  - Mostly analytical workload; queries can be complex
  - Latency not that important, but through-put is
- ▶ Databases are also used for storing data streams
  - Streaming databases, e.g. monitoring sensors
  - Throughput is important; but queries often simple

## Data Representation

- ► Relational algebra: set/bag of tuples
  - ► Tuple is sequence of data with different types
  - ► All tuples in one relation have same schema
  - Order does not matter
  - Duplicates might be possible (bags)
- Might have special values, e.g. NULL
- Values might be variably-sized, e.g. strings
- ▶ But: databases have *high* degree of freedom wrt. data representation

# Query Plan

- Query often specified in "standardized format" (SQL)
- ► SQL is transformed into (logical) query plan
- Logical query plan is optimized
  - ► E.g., selection push down, transforming cross products to joins, join ordering
- Physical query plan
  - Selection of actual implementation for operators
  - Determine use index structures, access paths, etc.

## Query Plan: Subscripts

- Query plan strongly depends on query
- Operators have query-dependent subscripts
  - ► E.g., selection/join predicate, aggregation function, attributes
  - ▶ Implementation of these also depends on schema
- Can include arbitrarily complex expressions
- ► Examples:  $\bowtie_{s.matrnr=h.matrnr}^{HJ}$ ,  $\sigma_{a.x<5\cdot(b.y-a.z)}$

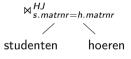
## Subscripts: Execution

- ▶ Option: keep as tree, interpret
  - + Simple, flexible
  - Slow
- Option: compile to bytecode
  - + More efficient
  - More effort to implement, some compile-time
- Option: compile to machine code
  - ► Code can be complex to accurately represent semantics
  - + Most efficient
  - Most effort to implement, may need short compile-times

## SQL Expressions

- Arithmetic expressions are fairly simple
  - Need to respect data type and check for errors (e.g., overflow)
  - Numbers in SQL are (fixed-point) decimals
- String operations can be more complex
  - like expressions
  - ▶ Regular expressions strongly benefit from optimized execution
  - ▶ But: full-compilation may not be worth the effort often, calling runtime functions is beneficial
  - Support Unicode for increased complexity

# Query Execution: Simplest Approach



- Execute operators individually
- Materialize all results after each operator
- "Full Materialization"
- + Easy to implement
- + Can dynamicnamically adjust plan
- Inefficient, intermediate results can be big

#### Iterator Model<sup>55</sup>

- ► Idea: stream tuples through operators
- Every operator implements set of functions:
  - open(): initialization, configure with child operators
  - next(): return next tuple (or indicate end of stream)
  - close(): free resources
- Current tuple can be pass as pointer or held in global data space
  - Possible: only single tuple is processed at a time

## Iterator Model: Example

```
struct TableScan : Iter {
 Table* table:
                                                    struct Cross : Iter {
 Table::iterator it:
                                                      Iter left, right;
 void open() { it = table.begin(); }
                                                      Tuple* curLeft = nullptr;
 Tuple* next() {
                                                      void open() { left.open(); }
   if (it != table.end())
                                                      Tuple* next() {
                                                        while (true) {
     return *it++:
                                                          if (!curLeft) {
   return nullptr;
 } };
                                                            if (!(curLeft = left.next()))
struct Select : Iter {
                                                             return nullptr;
 Predicate p:
                                                           right.open();
 Iter base:
 void open() { base.open(); }
                                                          if (Tuple* tr = right.next())
 Tuple* next() {
                                                            return concat(curLeft, tr);
   while (Tuple* t = base.next())
                                                          curLeft = nullptr;
     if (p(t))
       return t;
   return nullptr;
 } }:
```

▶ HashJoin builds hash table on first read; materialization might be useful

#### Iterator Model

- "Pull-based" approach
- Widely used (e.g., Postgres)
- Often have separate function for first() or rewind
- + Fairly straight-forward to implement
- + Avoids data copies, no dynamic compilation
- Only single tuple processed at a time, bad locality
- Huge amount virtual function calls

#### Push-based Model<sup>56</sup>

- ▶ Idea: operators push tuples through query plan bottom-up
- Every operator implements set of functions:
  - open(): initialization, store parents
  - produce(): produce items
    - ► Table scan calls consume() of parents
    - ▶ Others call produce() of their child
  - consume(): consume items from children, push them to parents
- Only one tuple processed at a time

## Push-based Model: Example

```
struct TableScan {
 Table table:
 Consumer cons;
 void produce() {
   for (Tuple* t : table)
     cons.consume(t, this);
struct Select {
 Predicate p:
 Producer prod:
 Consumer cons;
 void produce() { prod.produce(); }
 void consume(Tuple* t, Producer src) {
   if (p(t))
     cons.consume(t)
```

```
struct Cross {
 Producer left, right;
 Consumer cons:
 Tuple* curLeft = nullptr;
 void produce() { left.produce(); }
 // Materializing one side might be better
 void consume(Tuple* t, Producer src) {
   if (src == left) {
     curLeft = t:
     right.produce();
   } else { // src == right
     cons.consume(concat(curLeft, t));
```

#### Push-based Model

- "Push-based" approach
- ► More recent approach
- Fairly straight-forward, but less intuitive than iterator
- + Avoids data copies, no dynamic compilation
- Only single tuple processed at a time, bad locality
- Huge amount virtual function calls

### Pull-based Model vs. Push-based Model<sup>57</sup>

- ► Two fundamentally different approaches
- Push-based approach can handle DAG plans better
  - ▶ Pull-model: needs explicit materialization or redundant iteration
  - ▶ Push-model: simply call multiple consumers
- Performance: nearly identical
  - Push-based model needs handling for limit operations otherwise table scan would not stop, even all tuples are dropped
- But: push-based code is nice after inlining

## **Pipelining**

- Some operators need materialized data for their operation
  - ▶ Pipeline breaker: operator materializes input
  - ► Full pipeline breaker: operator materializes complete input before producing
- ▶ Other operators can be *pipelined* (i.e., no materialization)
- Aggregations
- ▶ Join needs one side materialized (pipeline breaker on one side)
- Sorting needs all data (full pipeline breaker)
- ▶ System needs to take care of semantics, e.g. for memory management

#### Code Generation for Push-Based Model

- ► Inlining code in push-based model yields nice code
- ► No virtual function calls
- Producer iterates over materialized tuples and loads relevant data
  - ► Tight loop over base table data locality
- Operators of parent operators are applied inside the loop
- Pipeline breaker materializes result (e.g., into hash table)

## Code Generation: Example

```
\sigma_{s.matrnr=h.matrnr} \mid \times \mid studenten hoeren
```

```
struct Query {
 Output out;
 Table tabLeft, tabRight;
 Tuple* curLeft = nullptr;
 void produce() {
   for (Tuple* tl : tabLeft) {
     curLeft = tl:
     for (Tuple* tr : tabRight) {
       Tuple* t = concat(curLeft, tr);
       if (t.s_matrnr == t.h_matrnr)
         out.write(t);
```

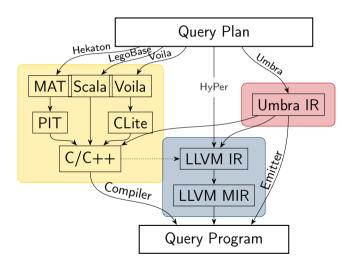
#### How to Generate Code

- Code generator executes produce/consume methods
  - Method bodies don't do actual operations, but construct code
  - ► E.g., call IRBuilder
  - Call to helper functions for complex operations
     e.g. hash table insert/lookup, string operations, memory allocation, etc.
- Resulting code doesn't contain produce/consume methods only loops that iterate over data
  - No overhead of function calls
- ► Generate (at most) one function per pipeline
  - ► Allows for parallel execution of different pipelines

#### What to Generate

- Code generation allows for substantial performance increase
  - Fairly popular, even in commercial systems, despite engineering effort
  - ► Competence in compiler engineering is a problem, though
- Bytecode
  - Extremely popular: fairly simple, portable, and flexible
- ▶ Machine code through programming language (C, C++, Scala, ...)
  - Also popular: no compiler knowledge required, but compile-times are bad
- ► Machine code through compiler IR (mostly LLVM)
- ► Machine code through specialized IR (Umbra only)

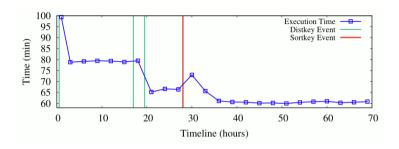
#### What to Generate



# Case Study: Amazon Redshift<sup>58</sup>

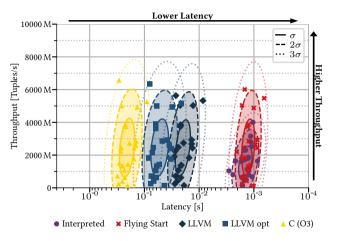
"Redshift generates C++ code specific to the query plan and the schema being executed. The generated code is then compiled and the binary is shipped to the compute nodes for execution [12, 15, 17]. Each compiled file, called a segment, consists of a pipeline of operators, called steps. Each segment (and each step within it) is part of the physical query plan. Only the last step of a segment can break the pipeline."

# Case Study: Amazon Redshift<sup>59</sup>



"Figure 7(a) illustrates [...] from an out-of-box TPC-H 30TB dataset [...]. The TPC-H benchmark workload runs on this instance every 30 minutes and we measure the end-to-end runtime. Over time, more and more optimizations are automatically applied reducing the total work- load runtime. After all recommendations have been applied, the workload runtime is reduced by 23% (excluding the first execution that is higher due to compilation).

## Compile Times: Umbra



TPC-H sf=30, AMD Epyc 7713 (64 Cores, 1TB RAM)

#### Vectorized Execution

- Problem: still only process single tuple at a time
- Doesn't utilize vector extensions of CPUs
- ▶ Idea: process multiple tuples at once
  - ► Also allows eliminating data-dependent branches, which not well-predictable
  - ► Esp. relevant when selectivity is between 10–90%
- Use of SIMD instructions requires column-wise store
  - Row-wise store would require gather operation for each load
  - ► Gather is very expensive

#### Vectorized Execution: SIMD Instructions

- ▶ Obvious candidate: initial selection over tables
  - Load vector of elements, use SIMD operations for comparison
  - Write back compressed result to temporary location for use in subsequent operations
  - Special compress instructions (AVX-512, SVE) highly beneficial
- Other operations much more difficult to vectorize
  - Initial hash table lookup requires gather; collisions difficult
  - When many elements are masked out, performance suffers

#### Vectorized Execution

- Bytecode interpretation substantially benefits from vectorized execution
- Key benefit: less dispatch overhead
- ► Typically much larger "vectors" (>1000)
- Comparison with non-vectorized machine code generation:
  - ▶ Vectorization often beneficial for initial scan
  - Code generation is faster than bytecode-interpred vec. execution
  - But: a good vectorized engine is not necessarily slow
- Vectorized execution probably more popular than code generation

# Query Compilation – Summary

- Databases have trade-off between low latency and high throughput
- Evaluation needed for operators and subscripts
- Subscripts easy to compile
- Operator execution: full materialization vs. pipelined execution
- ► Pull-based vs. push-based execution
- Push-based allows for good code generation
- Bytecode and programming languages are widely used in practice
- Vectorized execution improves performance without native code gen.

## Query Compilation – Questions

- ▶ Why are low compile times important for databases?
- What is the difference between push-based and pull-based execution?
- Why does push-based execution allow for higher performance?
- How to generate code for a query?
- ▶ How does vectorized execution improve performance?
- Why do many database engines not use machine code generation?